

MEASUREMENT & ANALYTICS | DATA SHEET

# ABB Ability™ Verification for measurement devices

SRV500 Standard/Enhanced



\_\_\_

# Measurement made easy

The best possible check of measurement performance, without removal from the process

# Maintenance made easy

- universal test platform
- automated test procedure
- simple connection
- intuitive and easy-to-use software
- enhance your verification with an externally traceable input/output test

## Predictive maintenance

- · detailed analysis of device health status
- trend data to determine maintenance interval

# Flexible license options to suit your needs

- try before you buy
- pay per use or annual licenses

# Help meet regulatory requirements and reduce maintenance costs with verification testing

### What is verification?

Verification is the inspection and testing of a measurement device to establish that it is functioning within a specified permissible measurement error. Verification is typically used to meet regulatory/quality management system requirements. Industrial instrumentation is robust, very reliable and designed to operate for many years with minimal maintenance. In today's competitive environment customers are looking for ways to maximize their profitability – regular product verifications is one way to ensure processes operate continuously at their peak. Verification can also increase calibration intervals, saving money and reducing downtime.

## The ABB verification story

Customers in water and other industries have been able to save large sums of money thanks to ABB's innovations in product verification over the last two decades.

2006 CalMaster2 released
Worlds first battery-powered
device verification system

1995 CalMaster released

- Worlds first flow verification system
- Step change in regulatory compliance and flow maintenance
- Tests to within 1% of original calibration certificate

2008 VeriMaster and ScanMaster released

- Flow verification testing without interrupting the measurement
- Testing using revolutionary in-built diagnostics coming from the device itself

2018 ABB Ability™ Verification for measurement devices

- Multi-device verification platform
- Traceable input/output testing

# Introducing ABB Ability Verification for measurement devices

ABB Ability Verification for measurement devices is the next generation verification tool suite for use with a range of ABB devices. Download the software and load the relevant Verification Definition File (VDF) to provide the best possible check of measurement accuracy, without stopping your process.

The software (SRV500S) verifies the condition and performance of the device under test. With the licensed software version, test reports can be generated and stored locally for further analysis. Results can also be compared with historical measurements using the trending function.

For customers that require a traceable input/output test for regulatory/safety purposes the software can also be connected to a hardware testing unit SRV500H. SRV500H provides a plug-and-play, simple-to-use alternative to carrying a multimeter, precision resistor and timer counter into the field, with results included automatically in the verification report.

Building on ABB's fingerprint philosophy, each device is verification tested before shipping from the factory. The software enables the operator to choose whether to use either the factory fingerprint or to create a new fingerprint based on real site conditions after product commissioning. All verifications performed in the field can then be compared with the fingerprint data and previous tests to ensure device performance has not degraded.

# Taking the pain out of instrumentation maintenance

- The clean, easy to use, software interface designed for keyboard and touch screen operation.
- Built-in help commands to walk the user through the verification process.
- Plug-and-play I/O tester



## Snapshot of product features and verification levels



### Enhanced

- · Licensed software testing included
- Automated verification of outputs (pulse and current)
- USB input/output tester hardware box
- Accuracy statement for tested inputs and outputs

# Expanding functionality





### Standard

- Instrument diagnostics verification
- · Guided (manual) output testing
- · Report generation
- Historical Verification Data (trending)

# • Installable software for control systems

# Blocked features

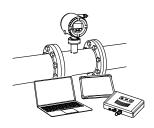


### Basic

- Installable App (Windows 10)
- Device Health Indication pass/fail

### Basic verification (try before you buy)

- · A simple method of checking product health
- Simple connection to your device
- One-button testing
- · Fast feedback of device condition



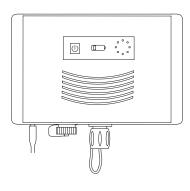
### Standard verification (licensed software)

- Easy-to-operate testing of product performance and maintenance needs
- Detailed certificate printing for regulatory and quality system management
- Move from reactive- to predictive-maintenance planning with historical data analysis



### **Enhanced verification**

- Enhance your verification with an externally traceable input/output test
- Plug-and-play hardware tester



## **Ease of operation**

The ease of operation of the software is of real benefit to the user, providing a list of verifications and the status of each device. Regardless of which type of device you are testing the results are stored in the same format for ease of use.

Certificates can be printed via the software in  $\mathsf{Adobe}^{\texttt{o}}$  .pdf format

# **Condition monitoring**

A major benefit is that the software can also be used as a diagnostic- and condition-monitoring tool. It stores all measured values automatically and includes visualization in a graph to enable long-term trend analysis.

# Moving from preventive to predictive maintenance methodology

Detailed observation can give early warning of a possible system failure, enabling maintenance engineers to anticipate problems and take planned remedial action in advance.

# Prooftest coverage for ProcessMaster 300/500

Performing SRV500 verification results in >50 % diagnostic coverage identifying undetected failures. If the test is not passed, the device may no longer be used as part of a protective system.

The influence of systematic faults on the safety function are not covered by the test and must be examined separately. Systematic faults can be caused by, for example, medium properties, operating conditions, build-up or corrosion.

# Prooftest coverage for ProcessMaster FEP630

An on-site test, performed using SRV500 results in a >80 % diagnostic coverage identifying undetected failures. An on-site inspection includes:

- · visual inspection
- simulation and electrical inspection of the current output
- switching off and on
- performing a Fingerprint Verification –
   see Safety Instruction <u>SM/FEX630/SIL-EN</u>

# Prooftest coverage with activated VeriMass on FCB100/400

Factory calibration is the most complex and costly, but provides the greatest testing depth. In this case the user removes the flowmeter and sends it to the manufacturer for review and recalibration. Less costly on-site calibration with a reference device allows for limited testing depth. Using the VeriMass diagnostic procedure, together with onsite inspections, greatly simplifies and speeds calibration. It also makes possible testing depths of >90 % at very little expense without the need for a 'proof test' recalibration either on site or at a test lab.

### Note.

A White Paper is available: <u>WP/CORIOLIS/VERIMASS/101-EN</u> CoriolisMaster mass flowmeter | Diagnostics, verification and proof test.

### Software interfaces

ABB Ability Verification for measurement devices is a versatile software platform that allows the customer to choose how they want to use it:

- · local data storage
- · pay-per-use licenses or annual
- · multi-product testing or single product
- · factory fingerprint or as commissioned

### Specification - software

### Microsoft™ Windows OS

• 10 enterprise

### Supported communication protocols

- HART™
- Logic HART
- NFC
- IR
- Serial

### Software language

English

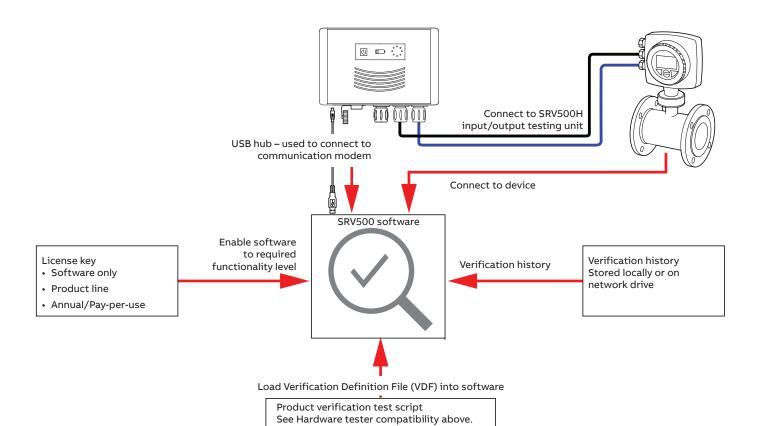
### Supported hardware

- Any laptop/Desktop machine
- Microsoft surface tablet

## Hardware tester compatibility

The hardware tester is compatible only with the following transmitters:

- Standard/Basic/Enhanced versions:
  - FEP 300/500 ProcessMaster/HygienicMaster
  - FEX 100 WaterMaster
  - FET6XX ProcessMaster/HygienicMaster
  - AquaMaster2, AquaMaster3, AquaMaster4, MagMaster
  - AquaMaster4 MobileComms (4G & NBIOT)
  - Hybrid: AquaMaster4 (Transmitter) + AquaMaster3 (Sensor)
  - Hybrid: ProcessMaster (Transmitter) + MagMaster (Sensor)
  - EMF Z Series (FEW010)
  - AquaProbe
  - LMT100
  - LLT100
  - TTX300
  - 266 PdP
  - CoriolisMaster
  - FSV430/FSS430
  - FSV450/FSS450
  - SensyFlow HART FMT500
  - FMT2XX/4XX
  - LWT300
  - EDP300
  - Hybrid: AquaMaster4 (Transmitter) + AquaMaster3 (Sensor)
  - Hybrid: FEP630/610/PM300/PM500 (Transmitter) + XE/ XM (Sensor)
  - Hybrid: FEP630/610 (Transmitter) + PM300/PM500 (Sensor)
  - EMF Z Series (FEW010)
  - FSM400
  - Hybrid: AquaMaster4 (Transmitter) + AquaMaster3 (Sensor)
  - EMF Z Series (FEW010)
  - Hybrid: FEP630/610/PM300/PM500 (Transmitter) + XE/ XM (Sensor)
  - Hybrid: FEP630/610 (Transmitter) + PM300/PM500 (Sensor)



## Specification - SRV500H hardware unit

### SRV500H input/output test tool

Test capability

- · mA outputs (active and passive) and mA inputs
- pulse or frequency outputs (active and passive)
- current input
- digital input
- supply voltage (10 or 24 V) communication protocols

### Connection to PC/software

Connection via USB 2.0 or micro USB

### Connection to instrument under test

Connection can be direct from the software-hosted PC or via the SRV500H unit

### **Power options**

- · battery powered
- battery powered and trickle charged via USB 2.0 connection to PC replacement battery option available to ensure testing can continue if power is depleted from the battery
- · battery capacity allows for ten hours continuous use
- · field-replaceable battery as an option

SRV500H is controlled by the software and enables the user to visualize SRV500H device connection status, battery charging/discharging, battery percentage. Additionally capability to control charging can be enabled and disabled in the software depending on users preference and battery status.

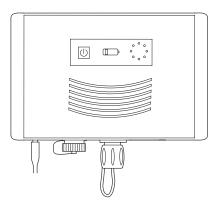
### Status indicators

SRV500H device itself also includes LED indicators to advise operation status:

- · device connected
- under test (Verification in Progress)
- · SRV500H power ON indicator
- · battery condition, good, charging, depleted

### Calibration of SRV500H

To ensure the testing of the inputs and outputs remain traceable the tool requires annual calibration by an ABB Measurement & Analytics service workshop



### **USB** adaptor housing requirements

- · housing material: ASA+PC
- all exposed metal made from 316L stainless steel to avoid corrosion
- housing dimensions: 280 × 170 × 60 mm (11.02 × 6.69 × 2.36 in)
- weight: 1200 g (2.74 lb)
- adaptor fits into a toughened plastic case for transportation

### Accuracy of input/output requests

Measurement	Measurement	Measurement
	range	accuracy
Current output (active/passive)	4 to 20 mA	±0.05 % of range
Pulse output (active/passive)	0.1 to 11 KHz	±2 % reading
Internal temperature	20 to 60 °C	±1 deg. C
Current input	4 to 20 mA	±0.05 % of range (20 ppm)
Digital output (active/passive)	>5 V and <24 V	Low or High
Digital input	24 V	±2 %
Supply voltage	10 to 24V	±2 %

The SRV500H is hot-pluggable to the PC and to the software without the need for special connection/disconnection means

### **Environmental specification**

- IP65 as standard
- ambient temperature range Std.:
   -20 to 60 °C (-4 to 140 °F)
- storage temperature: -40 to 70 °C (-40 to 158 °F)
- relative humidity: 5 to 95 % non-condensing
- Sinusoidal vibrations: according to DIN EN 60068-2-6/ IEC 60068-2-6.
- vibration transport condition shock: according to DIN EN 60068-2-27/IEC 60068-2-27
- impact tests (IK5) and drop tests in accordance with IATA dropped from 1.2 m (3.93 ft) height

### **CE** mark

### **EMC**

- EMC Directive 2014/30/EU
- EMC Standard DIN EN 61326-1/IEC 61326
- EMC Standard DIN EN 61326-2-3/IEC 61326-2-3
- RoHS Directive 2011/65/EU

# Ordering information

Main Order Number	1 to 6	7	8	9	10	11	12	13	14	15	16	17
SRV500 ABB Ability verification for measurement devices	SRV500									•		
Verification type		1										
Verification Tool Standard - SW license only		S										
Verification Tool Enhanced - I/O Tester		Н										
Product Line License												
Reserved			Υ									
Machine License Type												
Single PC license				1								
Transferable Machine License				2								
Verification License Term												
0 Verifications (software only)					Α							
10 Verifications (software only)					В							
50 Verifications (software only)					С							
100 Verifications (software only)					D							
Data storage and report viewing												
Local						1						
Verification Tool Premium Box (Variants)												
None							N					
Reserved								Υ	0	Υ	0	
Documentation Language												
English												M5

**3KXS210012L0001** 250 Ω ±0.05 % resistor (current out)

Part number	Description
3KXS360040L0003	Local operating interface
3KXS210051L0001	AquaMaster4 cable
3KXS210052L0001	Common cable for I/O t HygienicMaster/WaterN
3KXS210053L0001	USB cable: USB 2.0, type
3KXS210010U0100	Verification tester (enha
3KXS210025L0001	Battery (Li-ion, 3.7 V, 5.8
	3KXS210051L0001  3KXS210052L0001  3KXS210053L0001

## **Supported products**

### ProcessMaster



**FEP300**For efficient plant operation and constant product quality



**FEP500**For efficient plant operation and constant product quality with extended diagnosis functionality



**FEP610**The first choice for all industrial standard applications



FEP630 Innovative next generation of electromagnetic flowmeters with SmartSensor technology and built-in verification

### HygienicMaster



**FEH300** For demanding hygienic applications



For demanding hygienic applications with extend diagnosis functionality



**FEH610**The first choice for all industrial standard applications



**FEH630**Designed to meet highest levels of demands for enhanced metering with SmartSensor technology and built-in verification

### WaterMaster



**WaterMaster** Measurement/management in water, waste water and effluent applications

### AquaMaster4



AquaMaster4
The ideal flowmeter for potable water distribution networks, revenue metering and irrigation applications

# AquaMaster3



**AquaMaster3**The high value, precision solution for remote water metering and irrigation applications

AquaMaster2



AquaMaster2
Designed to improve the management of potable water distribution networks, AquaMaster 2's integral multi-speed, multi-channel, dual variable data logger improves the precision and quality of logged information.

SwirlMaster



FSS430 The basic version of swirl flowmeters for measurement of gases, liquid and steam

### FSS450



FSS450
The universal version of swirl flowmeters with enhanced flow computer functionality for gases, liquid and steam

### VortexMaster



FSV430
The basic version of vortex flowmeters for measurement of gases, liquid and steam

### FSV450



FSV450
The universal version of vortex flowmeters with enhanced flow computer functionality for gases, liquid and steam

### CoriolisMaster



### CoriolisMaster

For accurate flow and density measurement of liquids and gases, low pressure drop, high capacity

### MagMaster



### MagMaster

Over three quarters of a million of ABB's hugely successful MagMaster flowmeter have been sold worldwide. MagMaster was replaced in late 2012 by the feature-rich WaterMaster and AquaMaster ranges

### AquaProbe



### AquaProbe

An economic alternative to full bore flowmeters, AquaProbe FEA finds application in existing water distribution systems where a full bore flow meter would be uneconomic

### FMT2XX/4XX



### FMT2XX/4XX

Thermal mass flowmeters that are suitable for all industrial and test rig applications demanding quick and precise gas measurement

### LMT100



### LMT100

A modular range of field mounted, advanced microprocessor-based electronic transmitters, utilizing multiple sensor technologies

### LLT100



### LLT100

The LLT100 is a high performance laser transmitter that accurately measures level, distance and position over short and long ranges

### TTX300



### TTX300

A range of compact and robust field mounted temperature transmitters accommodated in field housings with optional indicators

### 266PdP



### 266XXX

Pressure transmitters offering a broad variety of communication possibilities

### LWT300



### LWT300

Guided-wave radar level transmitters with built-in intelligence to differentiate between the actual level and other false signals

### EDP300



### DP300

An electronically configurable positioner with communication capabilities designed for mounting to linear or rotary actuators.

### FSM4000



### FSM4000

A robust flowmeter for heavy duty applications.

### EMF Z Series (FEW010)



### EMF Z Series (FEW010)

WaterMaster is the ultimate solution for flow measurement and management in sectors as diverse as water, waste water, sewage and effluent.

### AquaMaster 4



### AquaMaster 4 Mobile comms

AquaMaster is the ultimate solution for flow measurement for District Metered Area. Measuring every drop accurately.



### Acknowledgments

- ABB Ability is a registered trademark of ABB Limited.
- Microsoft is a registered trademark of Microsoft Corporation in the United States and/or other countries.
- Windows and Windows 10 are all registered trademarks of Microsoft Corporation in the United States and/or other countries
- Adobe is a registered trademark of Adobe Systems Incorporated in the United States and/or other countries
- HART is a registered trademark of the FieldComm Group.
- MacTek is a registered trademark of WIKA Instruments Ltd.
- FEIG is a registered trademark of FEIG ELECTRONIC GmbH.

Flow verification services



Advanced



ABB Ability Verification









### **ABB Limited**

Measurement & Analytics Peenya Industrial Area Bangalore-560058

ndia

Toll free: 1800 420 0707 International: +91 80 67143000 Email: contact.center@in.abb.com

### ABB Inc.

Measurement & Analytics 125 E. County Line Road Warminster PA 18974 USA

Tel: +1 215 674 6000 Fax: +1 215 674 7183

abb.com/measurement-verification

### **ABB Limited**

Measurement & Analytics Oldends Lane, Stonehouse Gloucestershire, GL10 3TA

UK

Tel: +44 (0)1453 826 661 Fax: +44 (0)1453 829 671

Email: instrumentation@gb.abb.com

### ABB Engineering (Shanghai) Ltd.

Measurement & Analytics No. 4528, Kangxin Highway Pudong New District Shanghai, 201319 P.R. China

Tel: +86(0) 21 6105 6666 Fax: +86(0) 21 6105 6677

Email: china.instrumentation@cn.abb.com

We reserve the right to make technical changes or modify the contents of this document without prior notice. With regard to purchase orders, the agreed particulars shall prevail.

ABB does not accept any responsibility whatsoever for potential errors or possible lack of information in this document.

We reserve all rights in this document and in the subject matter and illustrations contained therein. Any reproduction, disclosure to third parties or utilization of its contents – in whole or in parts – is forbidden without prior written consent of ABB.